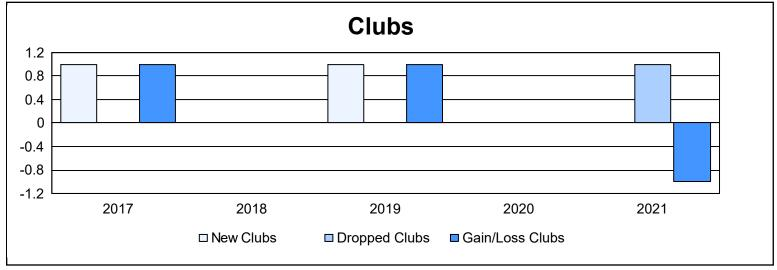
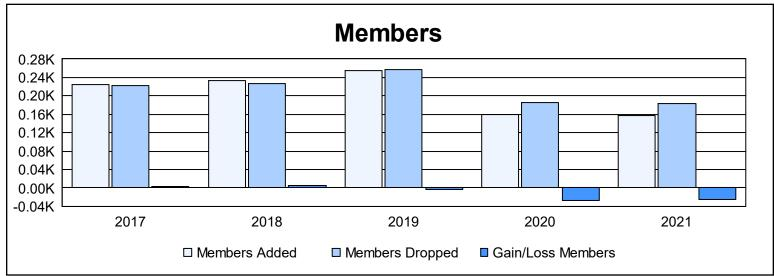
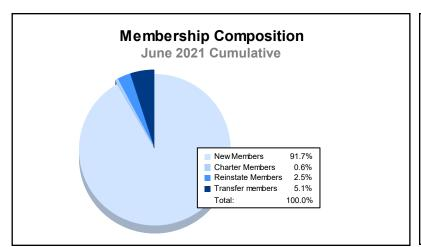
District N 2

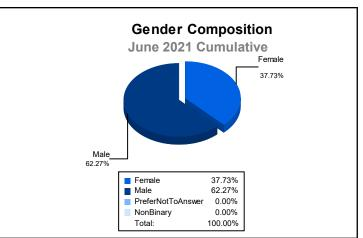
As of June 2021 Cumulative

Year	New Clubs	Dropped Clubs	Gain/ Loss Clubs	New Members	Charter Members	Reinstate Members	Transfer Members	Total Member Added	Total Members Dropped	Gain/ Loss Members
2016-2017	1	0	1	164	22	14	25	225	222	3
2017-2018	0	0	0	199	0	9	25	233	227	6
2018-2019	1	0	1	200	27	11	16	254	257	-3
2019-2020	0	0	0	149	0	3	7	159	186	-27
2020-2021	0	1	-1	144	1	4	8	157	183	-26
Average	0	0	0	171	10	8	16	206	215	-9









MBR0065 Page 2 of 2 11/15/2021 2:33:14AM